

Ahead of the curve



Cautionary Statement

FORWARD-LOOKING STATEMENTS

This presentation contains "forward-looking statements" These forward-looking statements relate to Coca-Cola FEMSA, S.A.B. de C.V. its Subsidiaries ("KOF") and their businesses, and are based on KOF management's good faith expectations regarding KOF and its businesses. Recipients are cautioned not to put undue reliance on such forward-looking statements, which are not a guarantee of performance and are subject to a number of uncertainties and other factors, many of which are outside KOF's control, that could cause actual results of KOF and its businesses to differ materially from such statements. KOF is under no obligation, and expressly disclaims any intention or obligation, to update or alter any forward-looking statements, whether as a result of new information, future events or otherwise.

CONFIDENTIALITY

The nature of all the information in this presentation is proprietary and confidential.

ADDITIONAL INFORMATION AND WHERE TO FIND IT

Documents filed by KOF are available at the Securities and Exchange Commission's public reference room located at 450 Fifth Street, N.W., Washington, D.C. 20594. Investors and security holders may call the Commission at 1-800-SEC-0330 for further information on the public reference room. Free copies of all of KOF's filings with the Commission may also be obtained by directing a request to:

COCA-COLA FEMSA

Guillermo González Camarena No. 600, Col. Centro de Ciudad Santa Fé 01210, México D.F., México

Investor Relations

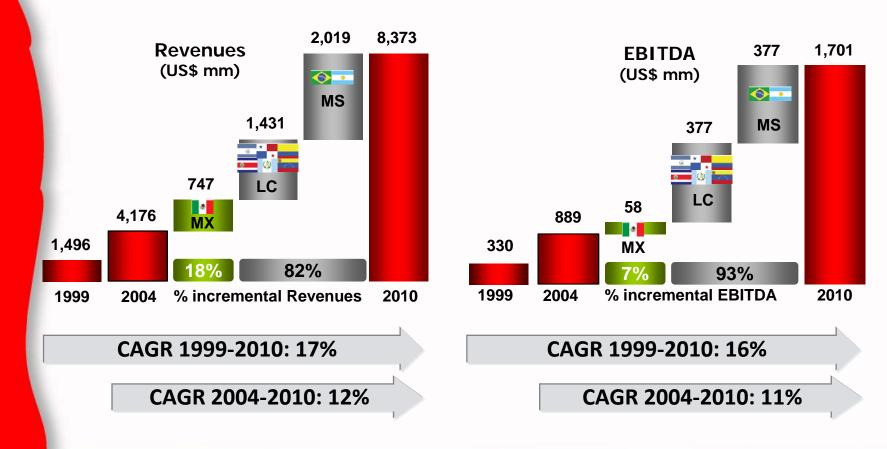
José Castro / (52) 55 5081 51 20 / jose.castro@kof.com.mx Gonzalo García / (52) 55 5081 51 48 / gonzalojose.garciaa@kof.com.mx Roland Karig / (52) 55 5081 51 86 / roland.karig@kof.com.mx

Largest public bottler in terms of sales volume



A balanced geographic footprint supports our solid track record of growth...

Mexico continues to be the largest cash flow generator while our operations in the rest of Latin America contribute importantly to both the top and bottom line of our business



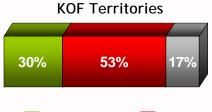
...with a dynamic and attractive socioeconomic profile

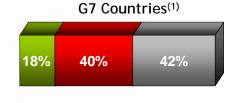
KOF's territories throughout Latin America enjoy an attractive profile going forward

Population Growth

MM in KOF +29 MM in US
Territories +2 MM in W. Europe

Age Distribution





Under 15


Between 15 and 60

More than 60

Social Mobility

+14 MM entering the middle class⁽²⁾ by 2020 in KOF Territories

#29% growth of GDP per capita in KOF territories, reaching ~US\$10,500⁽³⁾



The largest bottler in Mexico....

KOF is the most integrated beverage player in the industry, ranking #1 in Sparkling and Still Beverages and a strong #2 in Water

As a % of KOF:

Volume Revenue EBITDA

50% 37% 40%

1.24 Bn Unit Cases

+US\$ 3.14 Bn in Revenues

+US\$ 672 Mn in EBITDA

21.4% EBITDA Margin

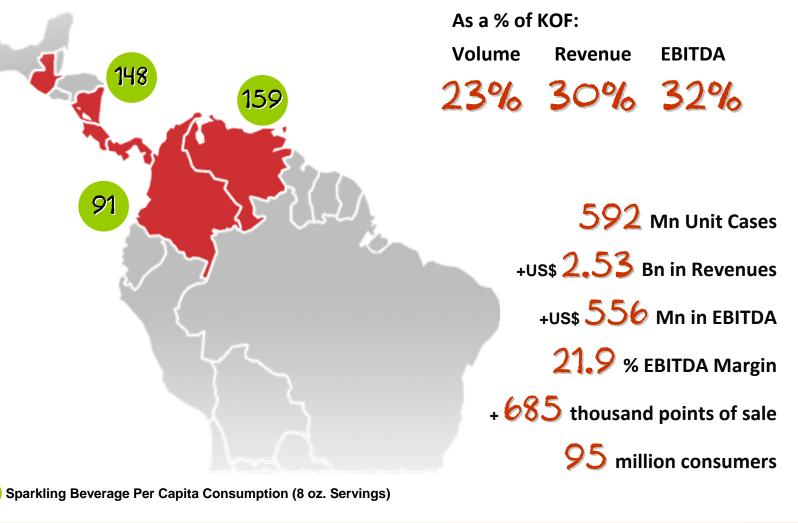
+621 thousand points of sale

50 million consumers

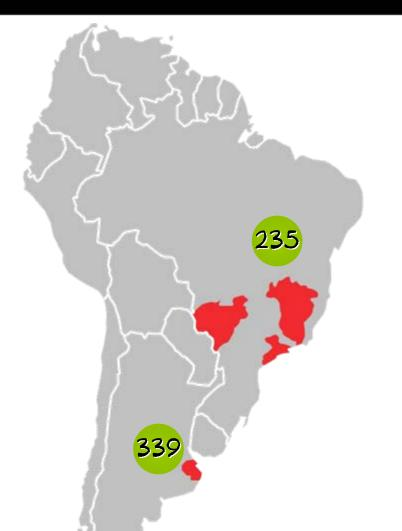


Sparkling Beverage Per Capita Consumption (8 oz. Servings)

...with a growing presence in the Latincentro region...



...and solid growth in South America



As a % of KOF:

Volume Revenue EBITDA

27% 33% 28%

665 Mn Unit Cases

US\$ 2.70 Bn in Revenues

+US\$ 473 Mn in EBITDA

17.5 % EBITDA Margin

+ 269 thousand points of sale

56 million consumers



Sparkling Beverage Per Capita Consumption (8 oz. Servings)

Our strategic framework allows us to continue building capabilities...



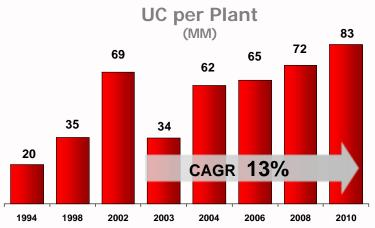
On the basis of our strategic framework we focus on three main tasks to continue creating value and building competitive advantages into the future

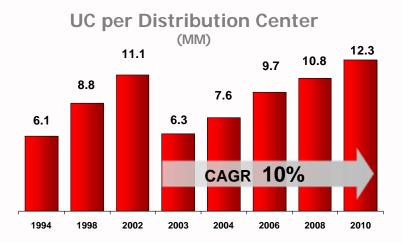


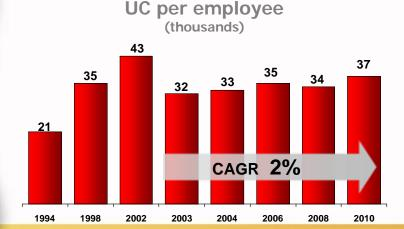
...optimizing our asset structure to drive productivity across the value chain...

Ŏ

Continuously optimize our company's processes to be more efficient and reach the full operating potential of our asset base



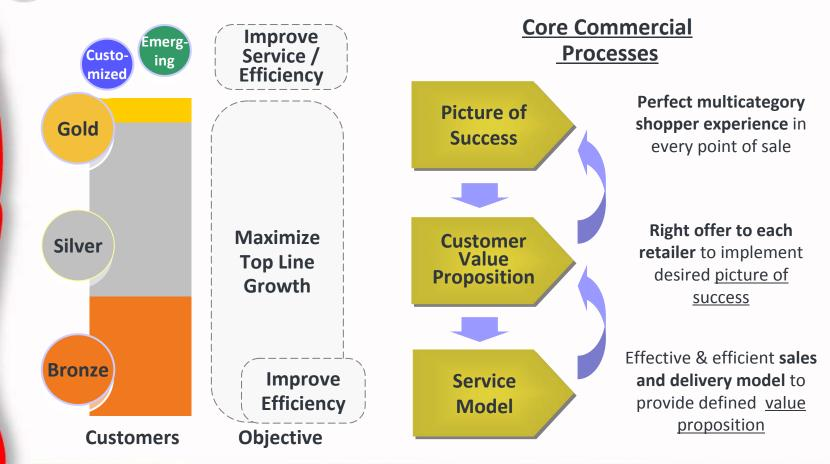




...transforming our commercial models to focus on our customer's value potential...



Value based segmentation approach to capture the industry's value potential and reach the full operating potential of our commercial models and processes



...while innovating to extend our boundaries into new categories and lines of business...



Venturing into new business models that give our clients an additional tool to compete with the small box modern trade

Large Execution Muscle

+5,000

coffee dispensing machines installed in the Valley of Mexico in less than a year

~3x

the number of small box modern trade outlets in the Valley of Mexico

Ample Potential

+27 MM

cups sold in one year on the basis of a daily average of 75,000 transactions

+10,000

additional coffee machines in the near future, consolidating Mexico and expanding to 3 more countries

...enhance our customers experience through a growing portfolio of still beverages...



Through innovation in product development we satisfy our consumers' evolving tastes and drive still beverage volumes

Still Beverages

+136 MM

unit cases of still beverages sold in our territories during 2010, selling three times the volume sold in 2007

+10%

mix of still beverages in the portfolio, including personal water

+640

SKU's added to our portfolio with the incorporation of Matte Leao and the Estrella Azul Portfolio*



...and differentiated execution and packaging alternatives...



Through large scale differentiated packaging and execution initiatives we drive preference for our beverages

Returnable Packaging

+520 MM

unit cases of beverages sold in returnable packaging during 2010 in our territories



Cold Execution

+1,060,000

coolers in our clients in 9 countries

+5,000

coolers placed in one day in our Brazilian operation, setting a record for the Coca-Cola System worldwide



...to offer one of the widest portfolio of beverages in the industry

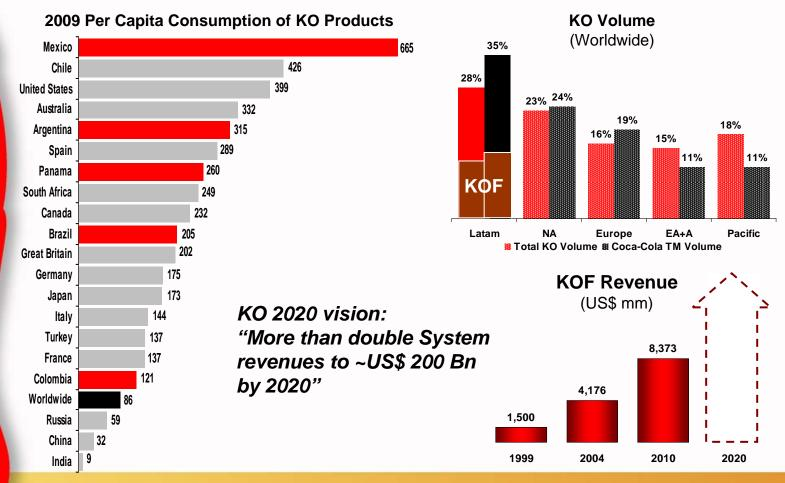
Broad category diversification, balancing the portfolio and allowing us to capture consumers in the up- and down-trade



KOF Figures: Ful year 2010

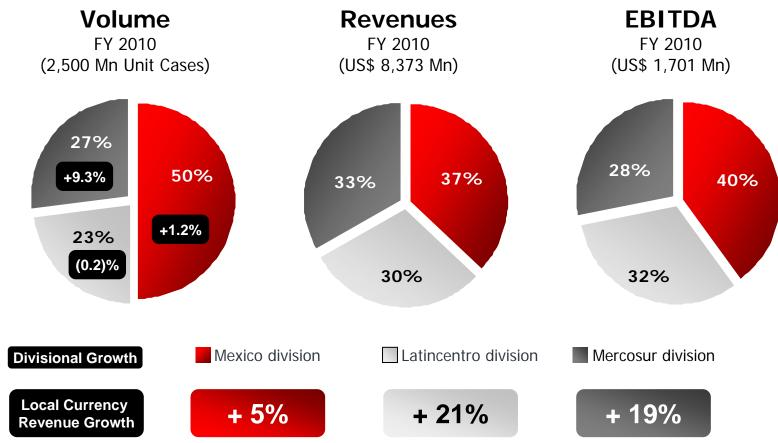
Strategic partner to the Coca-Cola System towards fulfilling its 2020 vision

We operate in the most important markets for the Coca-Cola System and will continue to play a key role within one of the largest and fastest growing regions, Latin America



Solid full year 2010 results

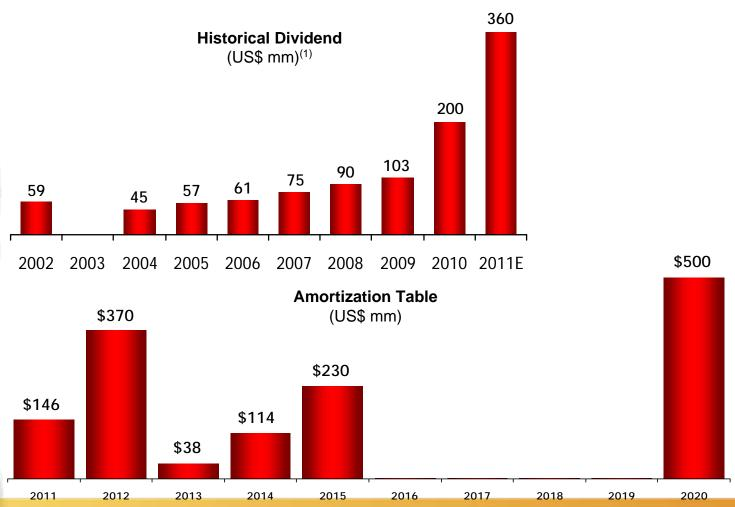
Balanced portfolio of geographies supported by our ability to take pricing deliver strong local currency growth



KOF Figures: Ful year 2010

Strong financial position

KOF has increased its dividend payout driven by strong cash flow generation



Sustainable management of our environment

Our sustainable development is integral to our strategic framework for business growth

Energy Savings

+200,000

tons of CO₂ emissions avoided in our facilities since 2004. the equivalent of the annual energy consumption of 100,000 five member families

Green Energy

+70%

of the energy used in our facilities will come from renewable sources by 2013

Recycled Material

345,000

tons of glass, PET, paper & cardboard and wood recycled in our plants since 2004

Coca-Cola FEMSA is today a global multicategory company with



Strong Partnership With a Winning Business Model



Efficient asset utilization & state-of-the-art systems



Value creating acquisitions levered by compelling innovation



Evolving commercial model & capability transfer mechanisms



Strong Cash Flow Generation & Solid Balance Sheet



Doing all of this in a sustainable manner